ASSISTED REPRODUCTION WITH SPERM FROM HIV-INFECTED MEN

A.A. Kiessling, B. D. Desmarais, H-ZYin, M.C. Kearnan, R. C. Eyre, P. I. Winig

Harvard Medical School, Bedford Research Foundation Somerville, MA

Society of Assisted Reproductive Technology Prize Paper

American Society for Reproductive Medicine

Washington, DC October, 2007

Editor's corner

FERTILITY AND STERILITY
Copyright * 1989 The American Fertility Society

Vol. 51, No. 5, May 1989

Printed in U.S.A.

Retroviruses and reproduction

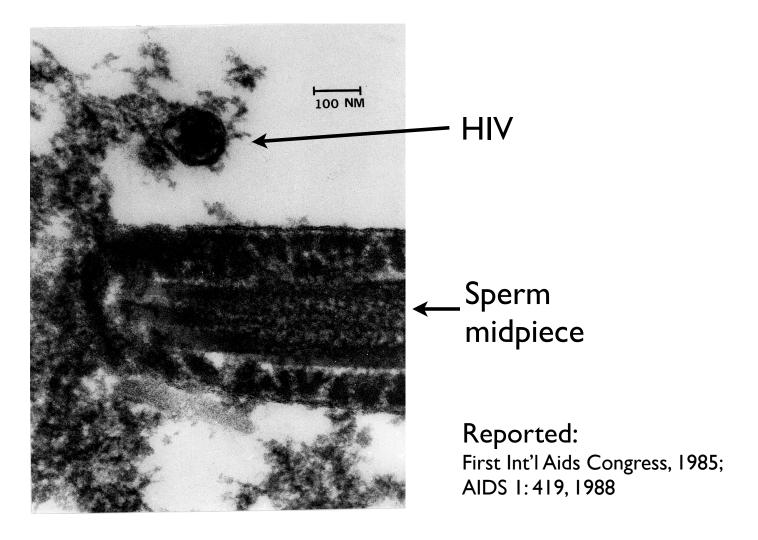
The venereal transmissibility of human immunosuppressive virus (HIV) and human T-cell leukemia virus, I (HTLV-I) impacts reproductive medicine in a number of ways. The possibility of HIV transmission by donor semen has received prompt and appropriate attention, with most centers using only cryopreserved semen stored according to quarantine guidelines for monitoring possible seroconversion of donors. As the incidence of HIV-positive pregnant women rises, obstetric units are evolving safeguards for medical staff attending deliveries. Counseling women at risk for HIV infections about the possible outcome to offspring is becoming increasingly necessary. Some centers for assisted reproductive technology require mandatory screening of patients for HIV antibody as a safeguard for their laboratory and medical staff.

However, a consequence of the venereal transmission of human retroviruses that has not received widespread attention is the impact on reproduction per se. That the impact will be a negative one is due to

Ann Anderson Kiessling, Ph.D.*

Department of Obstetrics, Gynecology, and Reproductive Biology, and Laboratory for Human Reproduction and Reproductive Biology, Harvard Medical School, Boston, Massachusetts

1983:



First electron micrograph of HIV in semen

The Need:

- By 1987, 10,000 men and boys with hemophilia in the U.S. infected with HIV through clotting factors
- Thousands of men and women infected by blood transfusion and IV drug abuse
- 1990: First Congress on "AIDS and Reproduction,"
 Genoa, Italy
- "Sperm washing" and IUI advocated by Augusto Semprini
- 1991: Centers for Disease Control: "IUI with sperm from HIV infected men not proven safe"

The Goal:

Develop methods to reduce, hopefully eliminate, transmission of HIV from infected male to uninfected female attempting pregnancy.

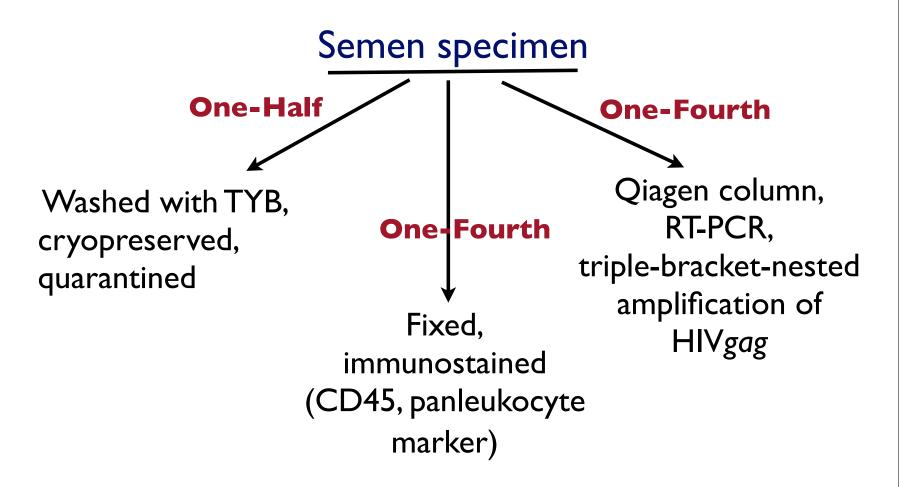
The Hope:

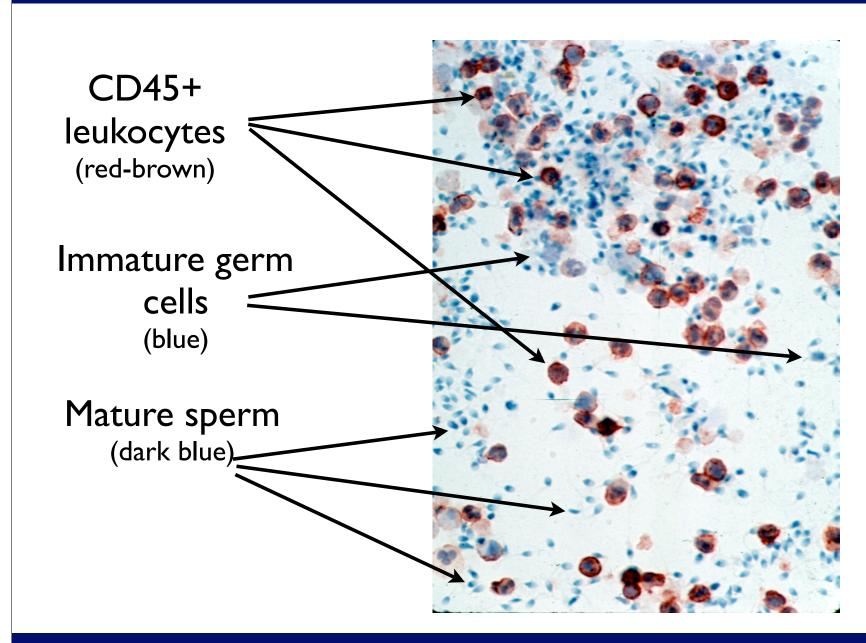
HIV infection in the male would be regarded as a form of male factor infertility

The Plan:

Develop sensitive assays for HIV and HIV-infected cells to eliminate the use of sperm from semen with detectable virus.

Semen HIV assays:





RT-PCR steps:

Semen cells and particles, but not sperm heads, lysed to release RNA and DNA:

Reverse transcription to convert HIV RNA to HIV DNA

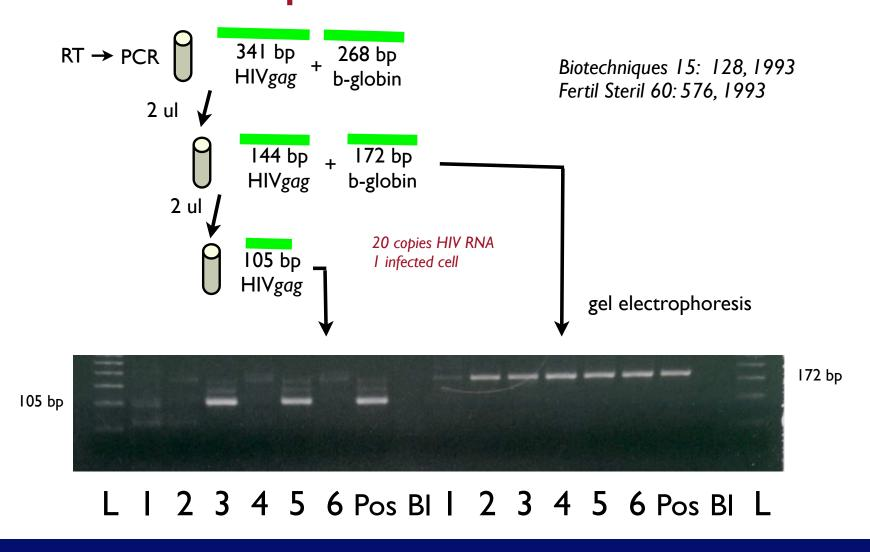
First round of multiplex PCR: co-amplify 341 base pair segment of HIVgag and a 268 base pair segment of beta-globin

gel Cecond round of multiplex PCR: co-amplify 144 base pair nested segment of HIVgag and a 172 base pair nested segment of beta-globin



gel Third round of PCR: amplify 105 base pair nested segment of HIVgag

RT-PCR steps:



HIV in sequential semen specimens:

Patient								
1 2	•	•	U		•	•	•	U
3	•		•		U		•	
4	•	•		•		•		U
5	•		U		U		•	
6	•		U		•			U
7	•		•		U			
	U		U		U		•	U
8 9	•		U		U	•		
10	•		•	•		U		
11	•	U		•		Ū		
12	•		•		•			•
	_			_	_			
	1	2	3	4	5	6	7	8

U = undetectable

= HIV positive

Month of study

Program steps:

Set up as a clinical trial; all couples treated uniformly until at least 100 births; then convene a workshop to alter as indicated

- (I) Interview with HIV counselor
 - a) Health status of male:
 regular visits to infectious disease specialist;
 no "minimum" blood viral load;
 explain complex nature of HIV in semen;
 - b) Health status of female: at risk for HIV infection (and possibly Hep C/B); need for fertility evaluation; need for follow-up HIV antibody testing;
 - c) Fertility clinic referral, if needed
 - d) Need to test baby sometime during the first year

Program steps:

- (2) Submit semen specimens for testing, using overnight transport kit if not in Boston area
- (3) Sperm from half of specimen is cryopreserved, remainder of specimen is tested for leukocytes, HIV virus, and HIV-infected cells
- (4) If HIV detected, sperm discarded; fresh specimen is tested
- (5) If two specimens in a row test positive for HIV, man may be referred to urologist, if suspect GU tract infection; or to infectious disease physician if adjustment to antiviral therapy is indicated.

Program steps:

- (6) Cryopreserved sperm from two specimens with undetectable viral burden stored until shipped to collaborating fertility treatment center
- (7) Pregnancy attempted by IVF or oligospermia cup (NOT IUI)
- (8) Female partner tested for HIV antibody at 3 weeks, 3 months and 6 months after pregnancy attempt -- whether or not pregnancy achieved
- (9) Baby tested for HIV antibody within first year of life

Program began in 1996

Controversial, caught in hospital merger, relegated to a public charity

First baby born in 1998

(Stephen Smith, "Fertility Race," Minnesota Public Radio)

Conceiving Ryan
by Stephen Smith of American radioworks

y Stepnen Smitn of Americanraaioworks Minnessota Public Radio





2000-2006:

- 608 semen specimens from 262 men tested for HIV
- 107 (19%) semen specimens tested positive, discarded
- 151 couples proceeded to ART
- 69 pregnancies, 62 babies born, 10 sets of twins

As of September, 2007:

26 collaborating fertility clinics

71 Babies born, 8 ongoing pregnancies

All Moms and Babies test negative for HIV

Future Plans:

Seek FDA/CDC approval for semen testing protocol

Seek insurance recognition of HIV infection as male factor infertility

Correlate data, not an "infertile" population

Provide semen test for Hep C/B

FUNDING NEEDED



www.bedfordresearch.org www.sementesting.org

To help, or for information:

lab@bedfordresearch.org

(all inquiries strictly confidential)